



# Your success counts

# Flowcomputer

with temperature and pressure compensation for corrected gas volume





at polar region:

The E-Series provides unequalled safety and ease of use, opening the cover is history. The through-glass keypad enables operability without interruptions. The E-Series saves time, money and hassle and delivers user-friendliness in the toughest conditions.

## Advantages

- Save time and gain flexibility with the easy-to-operate through glass keypad: no need to remove the front cover or to arrange a work permit.
- Intuitive "Know one, know them all!" configuration menu, saving time, cost and aggravation.
- Cost saving with an easy to install, spacious chamber, plug and play connectors and 1" NPT thread for flow meter mounting.
- Durable high grade stainless steel 316L Ex d enclosure for extremely salty atmospheres (offshore).

#### **Features**

- Displays flow rate, total, acc. total, daily total, previous day total, actual line press. & temp., measuring units and a speedometer.
- Bright LED backlight.
- Easy K-factor configuration for volumetric or mass.
- Ability to process all types of signals: Sine wave (coil), NAMUR, NPN/PNP pulse, Reed-switch, Active pulse signals.
- Temperature: 2, 3 or 4-wire PT100 or (0)4 20mA input.
- Pressure: (0)4 20mA signal input.
- Scaled pulse output according to compensate acc. total and
- Loop powered 4-20mA output acc. compensated flow rate.
- Modbus RS232 / RS485 or USB communication.
- Power requirements: Loop powered, battery or 9 27V DC.
- Sensor supply: 8.2 / 12 / 24V DC.
- Auto backup of settings and running totals.
- Easy configurable via PC with free downloadable software.



#### Introduction

The robust E126-EG is designed with a focus on your safety. It's beyond fulfilling the rules for hazardous area approvals, because the environment is often much tougher than explosion proof requirements demand. Experiencing flaws in your processes due to rain, snow, salty atmospheres (offshore) or early wear? The E126 delivers accurate measurement while withstanding the harshest conditions. The F126-EG measures the actual flow, temperature and pressure and converts it with an ideal gas formula to gas volume at reference conditions (e.g. 0°C/1.013Bar or 14.7PSI /60°F). The reference conditions can be configured in the settings. A compressibility factor can be set to approach a real gas behaviour.

# Configuration

The E-Series uses the highly appreciated configuration structure of our F-, D- and N-Series product lines. Each setting is clearly indicated with an alphanumerical description, which avoids confusing abbreviations. Once familiar with one E-series product, you will be able to program all models in all series without a manual. For example: an (intrinsically safe) F126 is almost identical to an explosion proof E126 with the same three buttons: Know one, know them all!

# Operation

Operation is done via the optical, easy-to-operate, through glass keypad without having to remove the front cover. These optical keys can be disabled. For easy handheld configuration there are three mechanical push buttons on the bottom side of the display collar when the cover is removed. All settings are accessed via a simple operator menu that can be passcode protected.



# **Display**

The unique LCD display provides multiple flow data at a glance. The main information is displayed with 7 digits (12mm, 0.47") to show total, flow rate, temperature and pressure. The display has 11 digits (7mm, 0.28"), which can be set to show flow rate and accumulated total. Current day total (daily total) and previous day total, both non resettable are available as well. The last 15 historical day totals are stored and can be displayed. On-screen engineering units are easily configured from a comprehensive selection, while different units for flow rate and total can be displayed simultaneously. The speedometer offers a guick impression of the corrected flow rate. For good readings in full sunlight and darkness, the E126 is provided with a bright backlight. When battery powered the backlight is only operational after a keypad touch, to save battery life.

# **Hazardous** areas

The E-Series has been certified according ATEX, IECEx, FM and CSA c-us with an ambient temperature of -40°C to +70°C (-40°F to +158°F). For stainless steel 40°C to +67°C (-40°F to +153°F). • The ATEX markings for gas and dust applications are:

- (Ex) II 2 G Ex db IIC T6 Gb. Ex II 2 D Ex tb IIIC T85°C Db.
- The IECEx markings for gas and dust applications are: Ex db IIC T6 Gb.

Ex tb IIIC T85°C Db.

• The FM and CSA c-us markings are:

XP (Explosion-proof): Class I, Division 1, Groups A, B, C, D. DIP (Dust-Ignition-proof): Class II/III, Div. 1, Groups E, F & G. Class I, Zone 1, AEx d IIc T6 Gb, Zone 21, AEx tb IIIC T85°C Db.



All info at a glance



Easy to install



Easy to program



Know one

know them all!





Reliable



#### **Analog output**

The corrected gas flow rate is transmitted with the galvanically isolated 4 - 20mA output signal. The E126 can even be loop powered via the isolated loop-current.

#### **Pulse outputs**

A scaled pulse output is available according the corrected accumulated total. The unscaled pulse output retransmits the incoming pulse signal. The pulse length is user defined from 1msec up to 10 seconds. The output can be a passive NPN signal or a mechanical relay output.

#### **Power requirements**

Several power inputs are available to power the E126 and sensor. As standard, the E126 can be loop powered via the isolated, twowire, analog output. The battery powered version with a long life lithium battery and the basic 9 - 27V DC can power the E126 including the backlight, but don't offer a real sensor supply. A real sensor supply of 8.2, 12 or 24V is optional available with type PD.

## Communication

Processed data can be read, total can be cleared and settings can be read and modified through the Modbus link (RS232 / RS485) or the local USB communication which is located at the side entry plug. Under safe conditions, the plug can be removed for easy configuration or data log extraction with a PC or laptop.

#### **Enclosures**

Two versions of our IP66/IP67, NEMA Type4X/7/9 explosion proof enclosures are available: a solid die cast aluminum or a high grade stainless steel 316L enclosure resistant to extremely salty atmospheres (offshore). The aluminum enclosure has an industrial two component coating and is better suitable for outdoor and chemical plant applications than powder coated alternatives. A major advantage for the installation engineer is the spacious mid-chamber for the cable entry in combination with the plugand-play connectors. Especially for straight flow meter mounting a 1" NPT connection is available (see page 5 for available NPT and Metric threads sizes).

#### **Remote configuration**

Even more user-friendly is the remote configuration via a PC using the free downloadable E-Series Configuration Software. Depending on your product, just connect the E-Series to your PC with the special Configuration Cable (ACE02) or use the Modbus or USB communication cables (ACE01/06/07).

Current Unit: 1	234567 / E110-P	ZL / 03:03:42	Status: values v	were read correctly	from the unit.	About.
OME Runtime Val	ues   Total   Flow R	ate Display Flow	meter Analog O	utput Pulse Outpu	t Modbus Data	logging Others
Signal	a	C		0.0.0	0.000	
	C Reed C Reed Low Pass	C PNP	C Namur	Coil Low	C 12V dc	
I NPN LOW Pass	Keed Low Pass	PNP LOW Pass	Coll High	( 8.1V dc	1 24V dC	
Units (automatic )	unit conversion) —					
C Hand	Auto volume	C Auto mass				
Unit						
€ L	C US GAL	C CF	C ka	Cb		
C m <sup>3</sup>	C I GAL	OI BBL	C ton	C US ton		
K-Factor						
1	Value =	1 pulses / L				
Decimals K-Factor						
(° ()		C 2	C 3	C 4	C 5	C 6

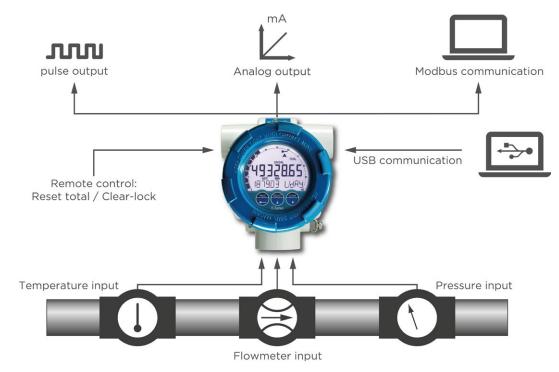
Screenshot Remote Configuration Software





# **Overview application E126-EG**

Flow measurement in applications where nett gas flow calculation at base conditions is desired. The E126 offers you a flowcomputer designed to be used in rough and tough applications, beyond being just explosion proof. Its sturdy design and ease of use are unequaled by any other explosion proof flowcomputer in the market! The E-Series is always your first and safest choice in explosion proof applications. For intrinsically safe applications we offer our field mount F-Series flowcomputers.



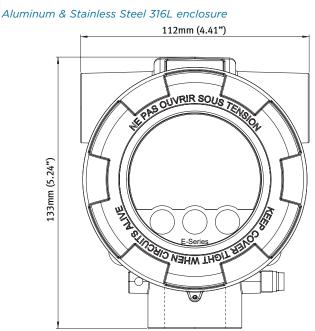
# Signal input

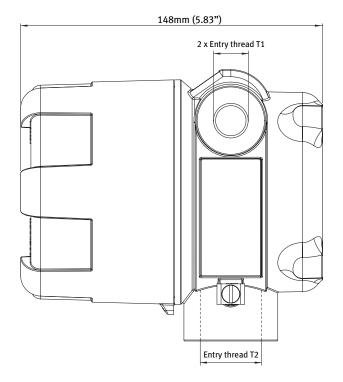
The E126-EG accepts most pulse input signals for flow. The input signal type can be selected in the configuration menu without having to adjust any sensitive mechanical dip-switches or jumpers. For the temperature measurement, 2, 3 or 4-wire PT100 elements or sensors with a (0)4 - 20mA output signal can be used, just as for the pressure measurement.

Type of signal	Resistance	Low Pass filter (LP)	Max. frequency	Max. frequency Low Pass filter (LP)	Min. amplitude P-P	Remark
NPN	100kΩ pull-up	100kΩ pull-up	6kHz Threshold 1.2V	2.2kHz		Open collector
REED	1MΩ pull-up	1MΩ pull-up	1.2kHz Threshold 1.2V	120Hz		
PNP	51KΩ pull-down	51KΩ pull-down	6kHz Threshold 1.2V	700Hz		
NAMUR	820Ω pull-down	-	4kHz	-		External power required
COIL LO	-	-		-	90mV <sub>pp</sub>	Default sensitivity
COIL-HI					20mV <sub>pp</sub>	
COIL-HI (Type ZF)	-	-	-	-	10mV <sub>pp</sub>	Sensitive for interference!
COIL-HI (Type ZG)					5mV <sub>pp</sub>	
ACTIVE 8.2V DC	3K9Ω		10kHz Threshold 4V			External power required
ACTIVE 24V DC	3ΚΩ		10kHz Threshold 12V			External power required



#### **Dimensions enclosures**






#### **Enclosure types**

Type HA_	Aluminum Ex d enclosure.
Weight	1300 gr.
Type HS_	Stainless steel 316L Ex d enclosure.
Weight	3600 gr.

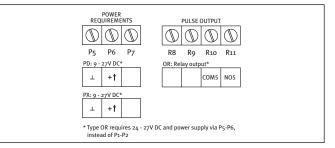
#### **Enclosure drillings**

Enclosure	annings.
Type H_A	T1: 2 x ¾"NPT / T2: 1 x 1"NPT
Type H_B	T1: 2 x <sup>3</sup> / <sub>4</sub> "NPT / T2: 1 x <sup>3</sup> / <sub>4</sub> "NPT
Type H_C	T1: 2 x ½"NPT / T2: 1 x 1"NPT
Type H_D	T1: 2 x ½"NPT / T2: 1 x ¾"NPT
Type H_G	T1: 2 x M20 / T2: 1 x M25
Type H_H	T1: 2 x M25 / T2: 1x M25

# **Terminal connections**

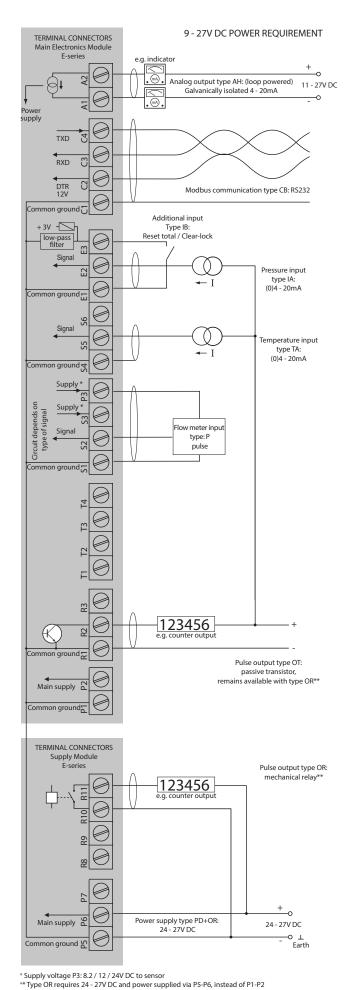


#### **Supply Module**





#### E126-P-AH-CB-EG-IA-IB-OR-PD-TA-XD-ZB



OUTPUT LOOP POWERED TERMINAL CONNECTORS Main Electronics Module E-series e.g. indicator \_0  $\bigcirc$ A2 Analog output type AH: (loop powered) Galvanically isolated 4 - 20mA Qı 11 - 27V DC 7 7 supply B 4  $\bigcirc$ 0 A Modbus communication type CH: RS485 - 2 wire 2 ن Common ground Additional input + 3V -Type IB: Reset total / Clear-lock low-pass filter 0 E Signal 0 Pressure input type IA: (0)4 - 20mA Common ground 🕁 <u>56</u> Signal S5 Common ground Supply Supply \* Circuit depends or type of signal A S3 low meter input Signal  $\bigcirc$ type: P pulse S2 Common ground 4  $\bigcirc$ Т3 Temperature input type TP: PT100 (4-wire)  $\bigcirc$ 17 Ξ ß 123456 R Ĥ counter outpu ommon ground Pulse output type OT: passive transistor Main supply Power supply type PX: 9 - 27V DC Common ground (not used in this example) TERMINAL CONNECTORS Supply Module E-series R11 R10 Pulse output type OR: mechanical relay (not used in this example) R9 8 Γ7 Power supply type PX: 9 - 27V DC Main supply (not used in this example) Common ground

E126-P-AH-CH-EG-IA-IB-OT-PX-TP-XD-ZB

'Supply voltage S3: 3V DC to sensor



### Display

Туре	High intensity transflective numeric and
	alphanumeric LCD, UV-resistant, with bright
	backlight. Intensity can be adjusted via the
	keypad.
Note	When battery powered, the backlight is only
	operational after a keypad touch, to extend
	battery lifetime.
Dimensions	Ø 65 x 45mm (2.56" x 1.77").
Digits	Seven 12mm (0.47") and eleven 7mm (0.28")
	digits. Various symbols and measuring units.
Refresh rate	User definable: 8 times/sec 30 secs.
Speedometer	To indicate the actual flow rate the bargraph runs
	from 0 to 100% in 20 blocks, each block is 5%.

#### Operating temperature

Ambient HA_	-40°C to +70°C (-40°F to +158°F).
Ambient HS_	-40°C to +67°C (-40°F to +153°F).

#### **Power requirements**

Туре РВ	Long life Lithium battery - life-time depends
	upon settings and configuration - up to approx.
	3 years.
Note PB	The battery can power the backlight for a short
	time after a keypad touch but cannot power
	the relay output (OR) or the real sensor supply
	(Terminal P3).
Type PD	9 - 27V DC. Consumption max. 4.5 Watt.
Туре РХ	9 - 27V DC. Consumption max. 3 Watt.
Туре АН	Loop powered, analog output. 11 - 27V DC,
	Min. 3.5mA. Consumption max. 675mW
	(25mA @ 27VDC)
Note AH	The loop powered analog output cannot power
	the backlight, mechanical relay output (OR) or
	the real sensor supply (Terminal P3).

#### **Sensor excitation**

Type AH/PB/PX	Terminal S3: 3V DC for pulse signals and 1.2V DC
	for coil pick-up, lout max. 100µA.
Note AH/PB/PX	This is not a real sensor supply. Only suitable for
	sensors with a very low power consumption like
	coils (sine wave) and reed-switches.
Type PD	Terminal P3: 8.2 / 12 / 24V DC
	8.2V DC, I <sub>out</sub> max. 20mA.
	12V DC, I <sub>out</sub> max. 30mA.
	24V DC, $I_{_{out}}$ max. 75mA (this voltage varies
	depending on the input supply voltage)

#### **Terminal connections**

Туре	Removable plug-in terminal strip. Wire max.
	1.5mm <sup>2</sup> and 2.5mm <sup>2</sup> .

#### Data protection

Data prote			
Туре	EEPROM backup of all settings. Backup of		
	running totals every minute. Data retention at		
	least 10 years.		
Password	Configuration settings and clear total can be		
	password protected.		

#### **Directives & Standards**

	otaridardo
EMC	Directive 2014/30/EU, FCC 47 CFR part 15.
Low voltage	Directive 2014/35/EU
RoHS	Directive 2011/65/EU
ATEX / IECEx	Directive 2014/34/EU, IEC 60079-0,
	IEC 60079-1, IEC 60079-31.
FM	Class 3600, 3615, 3616, 3810.
CSA	CSA 22.2 No. 25, No. 30, No. 61010-1-12.
UL	UL 61010-1.
IP & NEMA	EN 60529 & NEMA 250.

#### Hazardous area - Explosion proof

ATEX	Gas:	🔂 II 2 G Ex db IIC T6 Gb.	
certification	Dust:	🔂 II 2 D Ex tb IIIC T85°C Db.	
IECEx	Gas:	Ex db IIC T6 Gb.	
certification	Dust:	Ex tb IIIC T85°C Db.	
FM & CSA c-us	Class I, Div. 1, Grps A, B, C, D.		
certification	Class II/III, Div. 1, Grps E, F, & G.		
	Class I, Zone 1, AEx d IIc T6 Gb,		
	Zone 21, AEx tb IIIC T85°C Db.		

#### **Enclosure - General**

Window	Glass window.
Sealing	Silicone.
Control keys	Three infra-red keys with operation through the
	glass front window.
Rating	IP66, IP67 / NEMA Type4X / Type7 / Type9.
Dimensions	112 x 133 x 148mm (4.41" x 5.24" x 5.83") - W x H x D.
Mounting threads	<b>4</b> x M6 at the backside of the enclosure.

#### **Enclosure - Types**

Type HA_	Aluminum Ex d enclosure.
Weight	1550 gr. (3.41 lbs).
Type HS_	Stainless steel 316L Ex d enclosure.
Weight	3600 gr. (9.65 lbs).

#### **Enclosure - Drillings**

Type H_A	Entry threads: 2 x $\frac{3}{4}$ "NPT / 1 x 1"NPT
Type H_B	Entry threads: 3 x $\frac{3}{4}$ "NPT
Type H_C	Entry threads: 2 x ½"NPT / 1 x 1"NPT
Type H_D	Entry threads: 2 x <sup>1</sup> / <sub>2</sub> "NPT / 1 x <sup>3</sup> / <sub>4</sub> "NPT
Type H_G	Entry threads: 2 x M20 / 1 x M25
Type H_H	Entry threads: 3 x M25

#### Signal inputs - Additional input

Function	Terminal input to reset total remotely or to lock
	the "clear total" button.
Туре ІВ	Internally pulled-up switch contact - NPN.
Duration	Minimum pulse duration 100msec.



Technical specifications E126-EG

#### Signal inputs - Flowmeter

Туре Р	Coil / sine wave (HI: 20mVpp or LO: 90mVpp
	- sensitivity selectable), NPN/PNP, reed switch,
	Namur, active pulse signals 8 or 24V DC.
Frequency	Minimum OHz - maximum 10kHz for total and
	flow rate. Maximum frequency depends on signal
	type and internal low-pass filter. E.g. reed switch
	with low-pass filter: max. frequency 120Hz.
K-Factor	0.000010 - 9,999,999 with variable decimal
	position.
Low-pass filter	Available for all pulse signals.
Option ZF	coil sensitivity 10mVpp.
Option ZG	coil sensitivity 5mVpp.

#### Signal inputs - Temperature

Туре ТА	(0)4 - 20mA. Analog input signal can be scaled
	to any desired range within 0 - 20mA.
Accuracy	15 bit. Error 0.01% @ 20°C (Typical 35ppm/°C).
Span	0.00000 / 999,999 K with variable decimal
	position.
Offset	0.01 - 9,999.99 K.
Update time	One time per second.
Voltage drop	Max. 1V DC @ 20mA.
Note TA	External power to sensor is required; e.g. type PD.
Туре ТР	Range -100°C to +200°C (-148°F to 392°F).
Wires	2-, 3- or 4-wire PT100.
Update time	One time per second.
Accuracy	2-wire: +/- 0.1°C @ Ta 20°C + 0.008°/Ta °C.
	3- or 4-wire: +/- 0.1°C @ Ta 20°C + 0.005°/Ta °C.

#### **Signal inputs - Pressure**

-	
Type IA	(0)4 - 20mA. Analog input signal can be scaled
	to any desired range within 0 - 20mA.
Accuracy	15 bit. Error 0.01% @ 20°C (Typical 35ppm/°C).
Span	0.00000 / 999,999 K with variable decimal
	position.
Offset	0.01 - 9,999.99 K.
Update time	One time per second.
Voltage drop	Max. 1V DC @ 20mA.
Note IA	External power to sensor is required; e.g. type PD.

#### **Signal outputs - Digital output**

Function	• Scaled pulse: Transmitting corrected acc total.
	• Input pulse retransmission (squared, OT only).
Frequency	Max. 500Hz. Pulse length user definable
	between 1msec up to 10 seconds.
	Retransmission: Minimum pulse duration: 50µs,
	square wave output based on frequency of
	(sine wave or coil) input signal.
Type OR	One isolated electro-mechanical relay output
	(NO). Maximum resistive load: 1A @ 250V
	AC / 30V DC. Maximum inductive load: 0,5A
	(pilot duty applications). Type OT remains also
	available.
Restrictions OR	Requires 24 - 27V DC and supplied via P5 - P6.
	Frequency max. 0.5Hz.
Туре ОТ	One passive transistor output (NPN) - not
	isolated. 300mA - 50V @ 25°C.

#### **Signal outputs - Communication option**

Function	Reading display info, clear total and read/write
	configuration settings.
Protocol	Modbus ASCII / RTU.
Туре СВ	RS232
Туре СН	RS485 2-wire
Type CU	Local USB communication for connection to a
	PC / laptop incl. Ex d USB plug at the right-hand
	side entry.
Restriction CU	Requires <sup>3</sup> / <sub>4</sub> "NPT or M25 side entry thread.
Туре СХ	No communication, remote configuration
	possible with accessory cable ACE02.

#### Signal outputs - Analog output

Function	Transmitting corrected flow rate.
Туре АН	Galvanically isolated, loop powered 4 - 20mA
	output
Accuracy	12 bit. Error 0.03% @ 20°C (Typical 45ppm/°C).
	Output signal can be scaled to any desired
	range.

#### **Flow equations**

Type EG	Corrected gas volume.
Formula	$Q_{normal} = Q \times \left(\frac{P}{P_{ref}}\right) \times \left(\frac{T_{ref}}{T}\right) \times \left(\frac{C_{ref}}{C}\right)$

#### Operator functions

Displayed info	<ul> <li>Compensated flow rate and / or total.</li> </ul>
	<ul> <li>Compensated total and accumulated total.</li> </ul>
	<ul> <li>Current day (daily) total and previous day</li> </ul>
	• The last 15 historical day totals are stored and
	can be displayed.

- Actual line temperature / pressure.
- Indicating speedometer for flow rate.
- Reset total by pressing the CLEAR-key twice.

#### Total

Digits	7 digits.
Units	L, m³, US gal, igal, cf, Oil bbl, kg, ton, US ton, lb
	or none.
Decimals	0 - 1 - 2 or 3.
Note	Total can be reset to zero.

#### **Accumulated total**

Digits	11 digits.
Units / decimals	According to selection for total.
Note	Can not be reset to zero.

#### Flow rate

Digits	7 digits.
Units	mL, L, m <sup>3</sup> , mg, g, kg, ton, US ton, US gal, igal, Oil
	bbl, lb, cf, rev, none, scf, nm³, nL or p.
Decimals	0 - 1 - 2 or 3.
Time units	/sec - /min - /hr - /day.

#### Line temperature / pressure

Digits	6 digits.
Units	Temperature: °C, °F or K
	Pressure: mbar, bar, PSI.
Decimals	1.

# FLUIDWELL

# Ordering information E126-EG

# Your success counts

The **bold** marked text contains the standard configuration: E126-P-AH-CX-EG-HAA-IA-IB-OT-PX-TP-XD-ZB.



E: displays@fluidwell.com www.fluidwell.com

Important: specifications are subject to change without notice. Copyright: Fluidwell bv - 2023 - E126EG-DATA-EN-V2310